

Welcome!

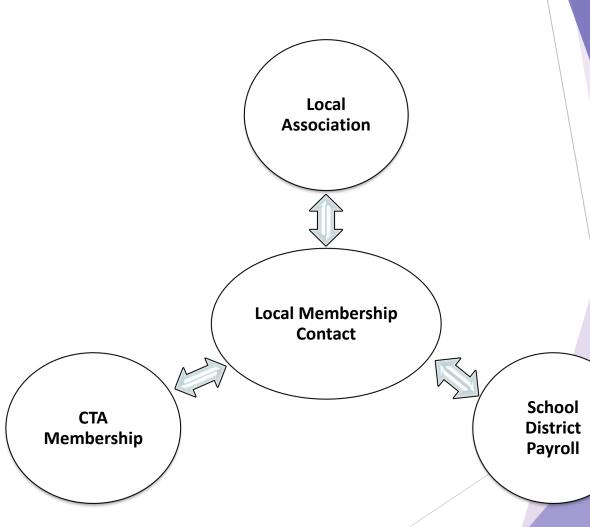
- Role & Responsibilities
- Available Tools

- Objectives \* Member Engagement Resources
  - Membership Processing
  - Drop Process

# **Role & Responsibilities**



What is a local membership contact?



## **Available Tools**



### **CTA PROVIDED MEMBERSHIP TOOLS**

Membership
Processing Resources
Website

https://www.cta.org/membership



CTA 360 Mobile App Database

https://www.cta.org/membership/cta360





**CTA 360Pro**Desktop Database

https://www.cta.org/membership/ cta360pro



# **Membership Engagement**



## Value of Membership

### Your Advocate. Your Partner. Your CTA.

Thank you for choosing a career in education. While it's personally rewarding, it's also professionally demanding.

That's why NEA, CTA and your local association will provide you the support you need to be great at what you do.

Being a member connects you with other educators. Together, we've been the most powerful voice for students and public education in California since 1863. And together, we still are. We do this by:

- ✓ Negotiating fair salaries, health care and other benefits
- ✓ Leading student-centered educational improvements
- ✓ Supporting your professional practice with conferences, workshops, grants and scholarships
- ☑ Enhancing and defending your professional rights
- ✓ Providing cost-saving benefits designed just for educators

### MEMBER BENEFITS

# Membership Engagement

## **Member Benefits**

- Educators Employment Liability (EEL)
- Group Legal Services (GLS)
- Disability/Life Insurance
- Travel Discounts

## Resources

- CTA: CTAMemberBenefits.org
- ➤ NEA: neamb.com

# **Maintaining Members and Membership**



- Active Membership required for CTA and affiliate benefits
- Reduced dues options for members on a leave of absence
- Members converted to Non-Member status
  - What to do with a 'Non- Member NO DEDUCTION' list
  - Maintaining the chapter rosters for 'Non-Member POTENTIAL'
- Reinstating former Active members with less than 1 year break

# **Union Recruitment Rights**



### AB 119

- New hire information (Monthly)
- Full list of bargaining unit members (Every 4 Months)
- Access to new employee orientations


### SB 866

- Locals communicate union participation directly to districts
- Members cannot drop membership at district office

- Online Enrollment
- Membership Enrollment Forms

# Membership Processing

- Timeline
- Membership Cards & Update Roster
- Membership Types



https://www.cta.org/JOIN

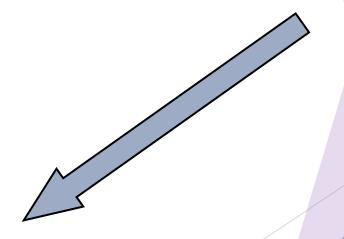
### **Together, Our Voices Create Change**

Because we can accomplish more together. Because CTA provides resources and <u>training</u>. Because through collective action we can bring about change for our students, ourselves, and each other.

Whether you're a veteran educator, preparing to retire, or fresh on the scene, we're all in it together, united in our commitment to strengthen public education for **all students**.

**About Us** 

Join Now



## MEMBERSHIP APPLICATION

### **CHOOSE YOUR ENROLLMENT**

CERTIFICATED TK-12 EDUCATORS

Includes TK-12 teachers, counselors, school librarians, nurses and any other non-administrative, certificated educator employed by a California public school district.

COMMUNITY COLLEGE INSTRUCTORS

Includes instructors and faculty members employed by a California public Community College District.

EDUCATION SUPPORT PROFESSIONALS

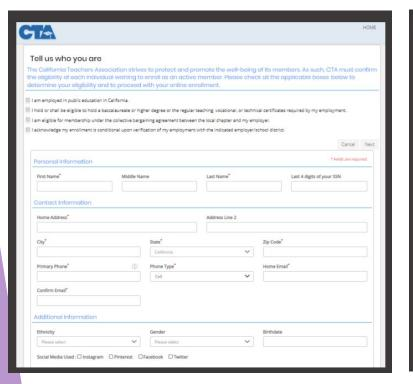
Includes paraprofessionals, office staff, bus drivers, maintenance workers, specialists, and other classified, non-certificated Education Support Professionals.

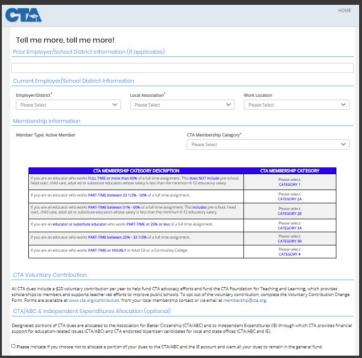


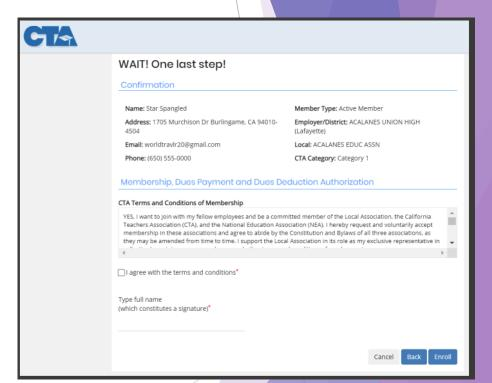
HOME

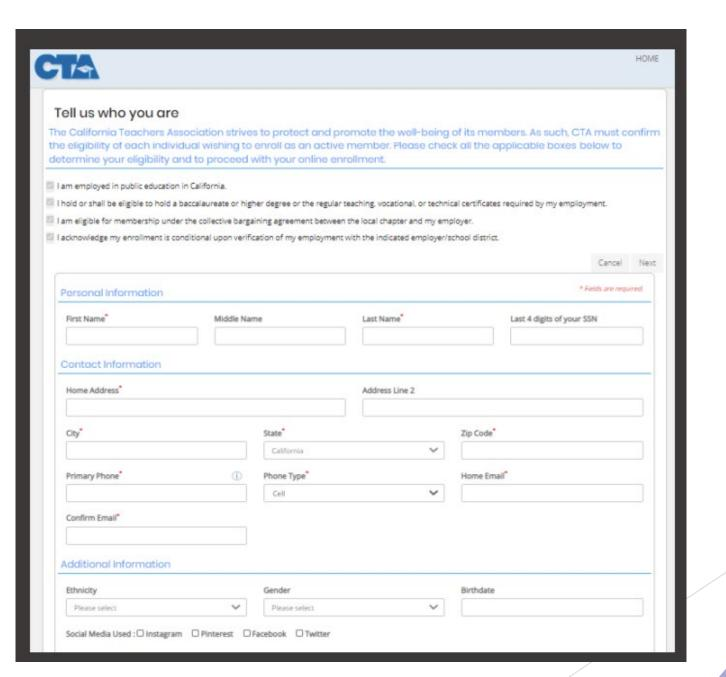
If your employer is Los Angeles Unified Sch	ool District (LAUSD), <b>click here</b> .
If these are not your employers, are you curre CTA ID to check your membership status:	ently or have you ever been a member of CTA? Please enter your
Enter CTA ID number	
Submit	
Submit	
Submit Forgot your ID or are you new to CTA? Pleas	e enter your personal information below:
	e enter your personal information below:  Enter Mobile phone
Forgot your ID or are you new to CTA? Pleas	

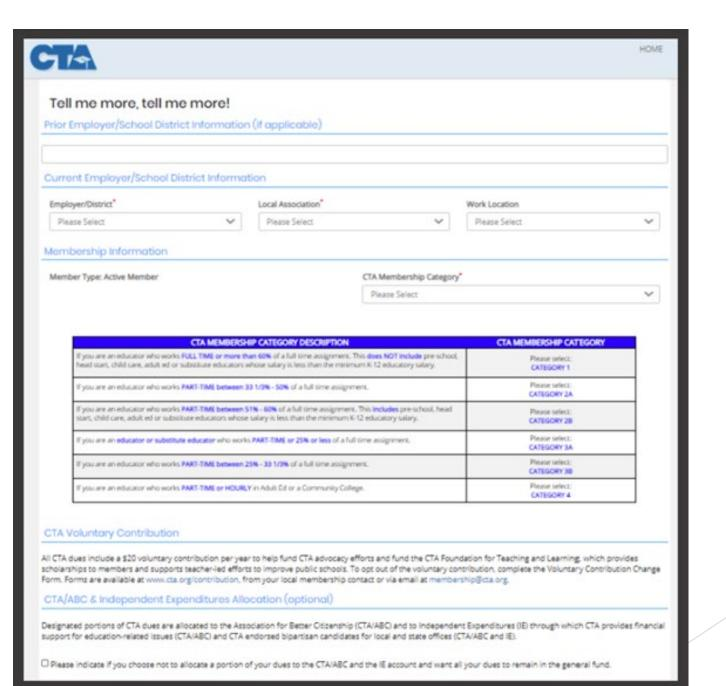
### **3 PAGE FORM**













### WAIT! One last step!

#### Confirmation

Name: Star Spangled

Address: 1705 Murchison Dr Burlingame, CA 94010-

4504

Email: worldtravlr20@gmail.com

Phone: (650) 555-0000

Member Type: Active Member

Employer/District: ACALANES UNION HIGH

(Lafayette)

Local: ACALANES EDUC ASSN

CTA Category: Category 1

### Membership, Dues Payment and Dues Deduction Authorization

#### CTA Terms and Conditions of Membership

YES. I want to join with my fellow employees and be a committed member of the Local Association, the California Teachers Association (CTA), and the National Education Association (NEA). I hereby request and voluntarily accept membership in these associations and agree to abide by the Constitution and Bylaws of all three associations, as they may be amended from time to time. I support the Local Association in its role as my exclusive representative in

I agree with the terms and conditions\*

Type full name (which constitutes a signature)\*

Cancel

Back

Enroll

- Welcome message within 24 hours
- CTA Terms & Conditions
- CTA Member Benefits Information
- Link to digital membership enrollment form
- Temporary CTA membership card



JULY 14, 2020







New Member Information

Welcome to CTA!

Welcome to CTAI As an Active Member of the California Teachers Association, the National Education Association, and your local chapter, you are now part of one of the strongest advocates for educators in the country.

As a CTA member, you have at your fingertips access to a variety of benefits and programs to enhance your life and your career. To learn about the benefits for members, click here.

Below you will find a temporary membership card to make use of the many member benefits available to you. Your physical membership card will be delivered to you shortly.

Please contact your Local Association if you have any questions or concerns regarding your CTA/NEA Membership. The contact information for STAFF TCHRS ASSN is

MINNIE MOUSE Local President DONALD DUCK Membership Contact

1705 MURCHISON DRIVE Local Address BURLINGAME CA 94010

(650) 555-1111 Local Phone

We'd also like to provide you a digital copy of your membership enrollment form, which you recently completed electronically. Simply click on the link above to view and print your form.

Click here for your copy of the Terms & Conditions for your CTA/NEA Membership. Please retain this email along with the accompanying hyperlink attachments for your records.

We are excited that you are committed in joining us as we continue to work together to improve the conditions of teaching and learning in California.



AJ RJ STAFF TCHRS ASSN ID: 0010449517

TEMPORARY MEMBERSHIP CARD

## Monday E-mails



Dear Chapter Leader,

The members listed below have been added in your local. These new members enrolled in the last week online or via CTA 360 and we need your help to let your district office know about these new memberships.

#### Your next steps:


- 1. Choose one of these options to share this with your district payroll office ASAP!
  - a. Forward this email to your district payroll contact with a message indicating to immediately add the members below to the payroll deduction register, or
  - b. Print and hand deliver this email (Just like with a traditional paper enrollment form) to the payroll office and ensure they add the individuals to the payroll deduction register
- 2. Confirm with district payroll that membership dues are deducted immediately from the new members' pay warrants.

Remember, as a result of SB 866, passed in 2018, you may simply provide the district with a list of new members to begin payroll deductions.

New Members to be Added to Payroll Deduction Register

Local Name	Individual ID	Last Name	First Name	Start Date	Category

## **Membership Form Overview**



DEMOGRAPHIC INFORMATION (Optional)	
Ethnicity	Gender Female Birthdate mm/dd yyyy)    Mole   Non-Binary   Social Media Used:   Instagram   Pinterest   Facebook   Twitter
HOW CAN WE BEST SUPPORT YOU? (Optional)	
1. What year did you enter the profession?    lam:	4. Your association works to ensure that schools provide student with opportunities to be successful. Which of the following issues are most important to you?    Social and racial justice   Meeting the needs of students in poverty     Family and community engagement     Fully funded schools     Education policy - Contributing to critical decisions affecting my students, school, and district     Political advocacy - Supporting education policies to ensure all students have opportunities to succeed     5. Your association advocates for conditions that retain high-quality educators for every student. Which of these are you interested in learning about?     Salary     Educator Rights & Responsibilities     Health Care Benefits     Pensions and Retirement Security     Student Debt and/or Finances     Stretching Your Paycheck

#### MORE INFORMATION

\*By providing my phone number, I understand that the NEA and its affiliates including CTA, the Local, NEA Member Benefits, and NEA 360 may use automated calling technologies and/or text message me on my callular phone on a periodic basis. NEA and its affiliates will never charge for text message alerts. Carrier message and data rates may apply to such alerts. Text STOP in response to an NEA, CTA or Local text message to stop receiving the associations messages.

\*\*Only U.S. citizens or lawful permanent residents may contribute to the NEA Fund. Contributions to the NEA Fund are voluntary; making a contribution is neither a condition of employment nor membership in the Association, and members have the right to refuse to contribute without suffering any reprisal. Although the NEA Fund requests an annual contribution of \$50, this is only a suggestion. A member may contribute more or less than the suggested amount, or may contribute nothing at all, without it affecting his or her membership status, rights or benefits in NEA or any of its affiliates. Contributions to the NEA Fund are not deductible as charitable contributions for federal income tax purposes. Federal law requires political committees to report the name, mailing address, occupation, and name of employer for each individual whose contributions aggregate in excess of \$200 in a calendar year.

Membership Enrollment Form Revised 052819



#### CALIFORNIA TEACHERS ASSOCIATION

Welcome to CTAI

We are so happy to welcome you to your local chapter, the California Teachers Association, and the National Education Association. Whether you are new to the profession, new to the district, or just new to CTA, we want you to know that we are here to support you and empower you to be the best educator and advocate you can be. While education is a calling, it's also a vital job and a rewarding career, and when we all work together in union, we build a stronger profession.

It's our union and our voice that ensures every student in California gets the public education they deserve, regardless of ZIP code. That's why CTA supports and advocates for the educators who are nurturing tomorrow's inventors, thinkers, artists and leaders.

With CTA, you'll never be on your own. There's always a fellow member not far away who is willing to give a helping hand, some sage advice, or a shoulder when you need it.

Be sure to visit our websites regularly to learn about happenings locally and statewide, and check your home email for important messages and involvement opportunities. Visit www.CTA.org to learn about statewide activities and resources available to members. www.CTAGo.org has information about professional development opportunities and incentive grants for members to attend CTA conferences. Lastly, visit www.CTAMemberBenefits.org to take advantage of all the discounts and benefits available exclusively to you as a member of the California Teachers Association.

Again, welcome to CTA. We are so glad you joined.

1705 MURCHISON DRIVE, BURLINGAME, CA 94010 . P.O. BOX 921, BURLINGAME, CA 94011-0921

650.697.1400 • WWW.CTA.ORG

#### MORE INFORMATION

\*By providing my phone number, I understand that the NEA and its affiliates including CTA, the Local, NEA Member Benefits, and NEA 360 may use automated calling technologies and/or text message me on my cellular phone on a periodic basis. NEA and its affiliates will never charge for text message alerts. Carrier message and data rates may apply to such alerts. Text STOP in response to an NEA, CTA or Local text message to stop receiving the association's messages.

\*Only U.S. citizens or lawful permanent residents may contribute to the NEA Fund. Contributions to the NEA Fund are voluntary; making a contribution is neither a condition of employment nor membership in the Association, and members have the right to refuse to contribute without suffering any reprisal. Although the NEA Fund requests an annual contribution of \$50, this is only a suggestion. A member may contribute more or less than the suggested amount, or may contribute nothing at all, without it affecting his or her membership status, rights or benefits in NEA or any of its affiliates. Contributions to the NEA Fund are not deductible as charitable contributions for federal income tax purposes. Federal law requires political committees to report the name, mailing address, occupation, and name of employer for each individual whose contributions aggregate in excess of \$200 in a calendar year.

# **Membership Form Overview**

CALIFORNIA TEACHERS ASSOCIATION ASSOCIATION MEM	YEA BERSHIP ENROLLMENT FORM CI	R 20 20		
Your Advocate, Your Partner, Your CTA.				
Thank you for choosing a career in education. While it's per That's why NEA, CTA and your local association will provide Being a member connects you with other educators. Togethe public education in California since 1863. Ar	sonally rewarding, it's also professionally dema you the support you need to be great at what y rr, we've been the most powerful voice for stude	ou do.		
Negotiating fair salaries, health care and other benefits     Leading student-centered educational improvements     Supporting your professional practice with conferences, workshops, grants and scholarships	☑ Improving learning and working conditions ☑ Enhancing and defending your professional ☑ Providing cost-saving benefits designed just	-		
PERSONAL INFORMATION	MEMBERSHIP INFORMATION			
CTA Membership ID or Previous Employer/School District	Local Association Current Employer/ School District			
First Name MI	Hire Date Primary	Employer? Yes No		
Last Name	If no, list employer			
Last 4 of SSN	Job Title			
Home Address	TEACHING ASSIGNMENT INFORMATION	FOR OFFICE USE ONLY		
Ant	AND DUES CATEGORY	ANNUAL DUES AMOUNTS NEA:		
	Category 1 Category 3A Associate 61% - 100% 25% or less	CTA:		
Gty	Category 2A Category 3B 33 1/3% - 50% 26% - 33 1/3%	LEA:		
State Zip	☐ Category 2B ☐ Category 4	NEA FUND:		
Land Line		TOTAL:\$		
Cell Phone*  "See next page for information  Home Email	NEA FUND DEDUCTION AUTHORIZATION (Optional) I agree to contribute \$ annually to the NEA Fu Fund for Children and Public Education (NEA Fund) coll contributions from Association members and uses thes political purposes, including, but not limited to, making	ects v		
Home Email	expenditures on behalf of friends of public education federal office. ** See reverse for more information	dates for		
CTA/ABC & INDEPENDENT EXPENDITURES ALLOCATION (Optional) Designated portions of CTA dues are allocated to the Association for Better Citizenship (CTA/ABC) and to Independent Expenditures (Bit through which CTA provides financial support for education-related issues (TA/ABC) and CTA- endorsed biparisian candidates for local and state Giffees (TCA/ABC and E).  Please indicate if you choose not to allocate a portion of your dues to the CTA/ABC and the IE account and want all your dues to remain in the general fund.	and Learning, which provides school nibers teacher-led efforts to improve ontribution, complete a Volume 1 tion Chang	ear to help n for Teaching and supports at of the voluntary ge Form. Forms cal membership		
MEMBERSHIP, DUES PAYMENT AND DUES DEDUCTION AU YES, I want to join with my fellow employees and be a committed member of the Loc	al Association (CTA), an	d the National		
Education Association (NEA). I hereby request and voluntarily accept membership in three associations, as they may be amended from time to time. I support the Local A- over wages, hours, and other terms and conditions of employment.	ssociatio y exclusive representative in collec	tive bargaining		
notice via U.S. mail to CTA Member Services, P.O. Box 4178, Burlingame, CA 94011, no	my pay in each pay period, and transmit to CTA or its designated agent, a pro rata unless I pay dues by check. I fully understand that the dues required for members unless I pay dues by check. I fully understand that the dues required for members			
I understand that this agreement is voluntary and is not a condition of employment	nt and that I have the legal right not to sign this agreeme	nt.		
Member Signature	Date			
CTA MEMBERSHIP DEF	PARTMENT COPY Continue on th	e back side 🛶 🧯		

#### MEMBERSHIP, DUES PAYMENT AND DUES DEDUCTION AUTHORIZATION

YES, I want to join with my fellow employees and be a committed member of the Local Association, the California Teachers Association (CTA), and the National Education Association (NEA). I hereby request and voluntarily accept membership in these associations and agree to abide by the Constitution and Bylaws of all three associations, as they may be amended from time to time. I support the Local Association in its role as my exclusive representative in collective bargaining over wages, hours, and other terms and conditions of employment.

I hereby (1) agree to pay annual dues uniformly required for membership in the Local, CTA, and NEA; and (2) request and authorize my Employer to deduct from my pay in each pay period, and transmit to CTA or its designated agent, a pro rata portion of the annual dues required for membership in the Local, CTA, and NEA, unless I pay dues by check. I fully understand that the dues required for membership in the three associations are subject to periodic change by the associations' governing bodies and authorize dues payment on a continuing basis, and regardless of my membership status, unless my obligation to do so ends under one of the circumstances below. This agreement to pay dues continues from year to year, regardless of my membership status, unless: I revoke it by sending written notice via U.S. mail to CTA Member Services, P.O. Box 4178, Burlingame, CA 94011, not less than thirty (30) days and not more than sixty (60) days before the annual anniversary date of this agreement; my employment with the Employer ends; or as otherwise required by law.

understand that this agreement is voluntar		

Member Signature

Date


Important: Membership forms are only valid with member signature and date

# **Membership Form Guide**

#### How to Complete the Member Enrollment Form


This How-To Sheet is intended for Chapter Leaders that are assisting new members to complete the enrollment room

Be sure to only use this form, do not use any other enrollment form.



Outlines the terms of membership and identifies the local as the exclusive representative of the member for collective bargaining and employment conditions. Dues for the local, state and national associations will be deducted each pay period during the year. The member may revoke membership by notifying the local chapter president in writing and may cancel dues payments during a window between 30-60 days before their anniversary date of enrollment by notifying CTA via mail. Important: Member must sign and date the form

#### COMPLETE THE BACK OF THE ENROLLMENT FORM



regarding the contribution to

the NEA Fund.

member may be contacted via text messaging. Also, details

Optional information to help CTA better serve members.

helps to identify the areas of interests of the new member. CTA has many programs and benefits for members and by completing this section, the local and CTA can better meet the needs of members.



- Top sheet = Return to CTA Member Services in Burlingame as soon as complete.
- Page 2 = District Copy
- Page 3 = Local Copy Page 4 = Member Copy

#### Four easy ways to return forms to CTA:

- ☑ Fax forms to CTA at 650-552-5061
- ☑ Mail forms to CTA, PO Box 4178, Burlingame, CA 94011
- ☑ Email forms to Membership@CTA.org
- ☑ Drop off forms at your local CTA Office


#### ACTIVE MEMBERSHIP CATEGORIES – TEACHING ASSIGNMENT

Those eligible for membership in more than one school district shall be enrolled in their primary place of employment.

MEMBERSHIP TYPE	MEMBERSHIP CATEGORY	% OF TIME WORKED	DESCRIPTION
ACTIVE FULL TIME	CATEGORY 1	61% - 100%	- Faculty assignment is more than 60% of a normal assignment Not including pre-school, head start, child care, adult ed or substitutes whose salary is less than the minimum teacher salary at that district.
ACTIVE PART-TIME	CATEGORY 2A	331/5% - 50%	- Faculty assignment is more than $^4\!/_3$ but not more than 50% of a normal assignment.
ACTIVE PART-TIME	CATEGORY 2B	51% - 60%	Faculty assignment is more than 50% but not more than 60% of a normal assignment.     Faculty employed at a per-school, head start, child care, adult ed or substitutes whose salary is less than the minimum teacher salary at that district.
ACTIVE PART-TIME	CATEGORY 3A	25% or less	Faculty assignments 25% or less than a normal assignment.     Substitute assignments 25% or less than a normal assignment.     Faculty on unpaid leave.
ACTIVE PART-TIME	CATEGORY 3B	26% - 331/2%	- Faculty assignment is more than 25% but not more than ½ of a normal assignment Faculty employed in private higher educational institutions or the University of California for whom no respresentation by the Association in employer-employee relations exists or is immediately contemplated.
ACTIVE PART-TIME	CATEGORY 4	Part-time/Hourly	- Employed part-time or hourly in adult education or community college.
ACTIVE FULL TIME	ASSOCIATE	ASSOCIATE	Any person interested in advancing the cause of public education but not eligible for any other class of membership     Administrative and supervisory personnel are eligible

#### Four easy ways to return forms to CTA:

- ☑ Fax forms to CTA at 650-552-5061
- ☑ Mail forms to CTA, PO Box 4178, Burlingame, CA 94011
- ☑ Email forms to <u>Membership@CTA.org</u>
- ☑ Drop off forms at your local CTA Office



Be sure to highlight the welcome letter on the back of the member copy.

Visit www.CTAGo.org/Membership for more resources, FAQ's and training regarding membership enrollment and processing.

# **Membership Cards - Digital**

- Can be requested at any time
- Send via e-mail



# **Membership Cards**

Returning member cards will be sent with the October/November issue of the California Educator magazine

New Member Cards are direct mailed to their home address

Your 2023-2024 CTA Membership Card



#### Dear Educator.

Your union card at the top of this letter is more than a piece of paper- it's one of many ways to show that you are in the ranks of the California Teachers Association and the National Education Association. We are truly stronger together.

In our union of 310,000 members across California, you are part of a strong legacy of educators supporting students and improving public education since our founding in 1863.


Careers in education carry great responsibility. In our schools, we are at the center of our communities. In our careers, we inspire and empower students and their families. Together in our union, we can create a better state of public education for all students.

CTA is here to support you on your journey as an educator and union member, including:

- Trainings and conferences to strengthen our profession and union.
- A variety of scholarships or innovation grants.
- Opportunities to take action on issues that matter to you.
- Savings for educators with CTA Member Benefits.
- Using social media to connect, share ideas, and build power.

Learn more about your union and find more resources at www.cta.org and on the back of this letter.

We look forward to working with you in the months and years to come.





#### Staying connected

to your profession and your colleagues is important - especially when you need support! CTA makes it possible.



online tools make it easy for you to join the conversation and collaborate with your colleagues.

#### Staying informed

is easy at cta.org. Read about CTA's proud history and what we are doing now to ensure all students have the education they deserve.

While you're there, register for CTA conferences, apply for scholarships and grants, and download a calendar built just for you.



#### Are you a new educator?

If so, consider joining us for one of our New Educator Weekends or any number of other in-person and virtual trainings. You can register at da.org/conferences. And visit cta.org/ipd for more professional development resources and apportunities.

# **Membership Timeline**

Item	Sent by CTA	Due to CTA
Membership Materials Packet	July	
New Year Membership Roster	July	September
Membership Roster*	November	January
Membership Roster	March	May
New year local dues & leadership updates	May	June

\*November membership roster affects NEA RA delegate count

Ongoing: Submit enrollment forms to CTA Membership Dept and District as soon as possible for timely processing

# **Membership Roster**

#### CTA MEMBERSHIP ROSTER 20XX—20XX Page 1 of 10 Run By: STAFF Run Date: XX/XX/20XX SAMPLE TCHRS ASSN-1234 SAMPLE UNIFIED MEMBER NAME **ADDRESS NEA CAT NEA DUES** CONTACTID CITY STATE ZIP PRINT ALL ABC OPT OUT STATUS CTA CAT CTA DUES TELEPHONE UPDATES/NOTES AND/OR **DUES TOTAL** LEA CAT LEA DUES DED **EMAIL** IN THIS AREA **VOL CONT** AMT/PR DED WORK LOCATION ENROLL DATE CCA CAT CCA DUES ACTIVE ABBOT, ABIGAIL (1) 123 TESTING AVE (4) 61% - 100% (7) \$\$\$.\$\$ (8) **9**\$\$\$.\$\$ TEST CITY, CA 94066 61% - 100% \$\$\$.\$\$ 0001235487 (2) 09/01/2013 61% - 100% (555)555-1234 (5) TEST@XXXX.COM (6) TEST ELEMENTARY (3)

THE NUMBERS BELOW CORRESPOND WITH THE NUMBERS ON THE SAMPLE ABOVE.

- 1. Member Name.
- 2. Contact ID Member's computer-unique identification number. DO NOT mark over this number at any time.
- 3. Work Location.
- 4. Member's home address, City, State and Zip.
- 5. Telephone number.
- 6. Member's primary email.
- Category.
- Dues amounts.
- 9. Total dues and Monthly payroll deduction amount.

NEA CAT

STATUS
DED LEA CAT
ENROLL DATE CCA CAT

ACTIVE
10
09/01/2013
61% - 100%
61% - 100%
61% - 100%

# **General Membership Categories**

Membership Status	Membership Category	Description	Dues Deductions
Active	1, 2A, 2B, 3A, 3B, and 4 (Percentage of FTE)	General Active Membership	Yes
Non-Member	1, 2A, 2B, 3A, 3B, and 4 (Percentage of FTE)	Commitment date on file and submitted a valid drop membership request outside of drop window	Yes
Non-Member	Dropped	Does not have a Commitment Date OR Commitment date on file and submitted a valid drop request within valid drop window	No
Non-Member	Potential	Newly employed by district	No
Non-Member	No Deductions	Leave of absence or unknown status with district	No
Non-Member	Former Fee Payer	Former agency fee payer standing prior to Janus verdict	No

# **Alternative Memberships**

	MISCELLANEOUS	ASSOCIATE	RETIRED	STUDENT
Who qualifies?	Previous members with qualifying reason for continuing membership while on LOA	Anyone ineligible for other levels of membership	Previous members who are retiring or have retired	Anyone enrolled in an accredited California college or university
More Information	CTA Membership Dept	CTA Membership Dept	CTA.org/retired	CTA.org/scta

## Membership includes:

- ✓ Limited CTA Group Legal Services
- ✓ CTA Death & Dismemberment Plan
- ✓ Eligibility or uninterrupted coverage for various CTA insurance programs





Maintenance of Dues

**Drop Process** 

Commit Date

Drop Process Procedures

## **Maintenance of Dues**

## What is the maintenance of dues

A member's acknowledgement and signed commitment to pay dues as outlined in the terms and conditions

#### MEMBERSHIP, DUES PAYMENT AND DUES DEDUCTION AUTHORIZATION

YES, I want to join with my fellow employees and be a committed member of the Local Association, the California Teachers Association (CTA), and the National Education Association (NEA). I hereby request and voluntarily accept membership in these associations and agree to abide by the Constitution and Bylaws of all three associations, as they may be amended from time to time. I support the Local Association in its role as my exclusive representative in collective bargaining over wages, hours, and other terms and conditions of employment.

I hereby (1) agree to pay annual dues uniformly required for membership in the Local, CTA, and NEA; and (2) request and authorize my Employer to deduct from my pay in each pay period, and transmit to CTA or its designated agent, a pro rata portion of the annual dues required for membership in the Local, CTA, and NEA, unless I pay dues by check. I fully understand that the dues required for membership in the three associations are subject to periodic change by the associations' governing bodies and authorize dues payment on a continuing basis, and regardless of my membership status, unless my obligation to do so ends under one of the circumstances below. This agreement to pay dues continues from year to year, regardless of my membership status, unless: I revoke it by sending written notice via U.S. mail to CTA Member Services, P.O. Box 4178, Burlingame, CA 94011, not less than thirty (30) days and not more than sixty (60) days before the annual anniversary date of this agreement; my employment with the Employer ends; or as otherwise required by law.

l understand that this a	agreement is voluntary and is not a condition of employment and that I have the legal right not to	sign this agreement.
Member Signature	Date	

## **Commit Date**

# The date the member acknowledged and signed the terms & conditions of membership

#### MEMBERSHIP, DUES PAYMENT AND DUES DEDUCTION AUTHORIZATION

YES, I want to join with my fellow employees and be a committed member of the Local Association, the California Teachers Association (CTA), and the National Education Association (NEA). I hereby request and voluntarily accept membership in these associations and agree to abide by the Constitution and Bylaws of all three associations, as they may be amended from time to time. I support the Local Association in its role as my exclusive representative in collective bargaining over wages, hours, and other terms and conditions of employment.

I hereby (1) agree to pay annual dues uniformly required for membership in the Local, CTA, and NEA; and (2) request and authorize my Employer to deduct from my pay in each pay period, and transmit to CTA or its designated agent, a pro rata portion of the annual dues required for membership in the Local, CTA, and NEA, unless I pay dues by check. I fully understand that the dues required for membership in the three associations are subject to periodic change by the associations' governing bodies and authorize dues payment on a continuing basis, and regardless of my membership status, unless my obligation to do so ends under one of the circumstances below. This agreement to pay dues continues from year to year, regardless of my membership status, unless: I revoke it by sending written notice via U.S. mail to CTA Member Services, P.O. Box 4178, Burlingame, CA 94011, not less than thirty (30) days and not more than sixty (60) days before the annual anniversary date of this agreement; my employment with the Employer ends; or as otherwise required by law.

I understand that this agreement is voluntary and is not a condition of employment and that I have the legal right not to sign this agreement.

Member Signature \_\_\_\_\_\_ Date \_\_\_\_\_



## **Commit Date**

### **Importance of Commit Dates**

### With a commit date:

- Membership can be dropped at any time
- Dues remain deducted unless valid revocation letter is submitted
- Revocation letters are considered valid <u>only</u> if submitted during valid revocation window period

### Without a commit date:

- Membership can be dropped at any time
- Dues can be revoked at any time

**Dues Revocation Window Period** 

60 days prior to the

anniversary of member's

commit date -

30 days to request drop

Ex, Signature Date: 9/1/2022

**Drop Window: 7/3-8/2/2023** 

## **Commit Date**

## **New Membership Form**

CALIFORNIA		
TEACHERS ASSOCIATION INC. INC. INC. INC. INC. INC. INC. INC	MEMBERSHIP ENROLLMENT FORM K -1	2
Your Advocate. Your	Partner. Your CTA.	
Thank you for choosing a career in education. While it's per That's why NEA, CTA and your local association will provide Being a member connects you with other educators. Togethe public education in California since 1863. Ar	you the support you need to be great at what you do. r, we've been the most powerful voice for students and	
Negotiating fair salaries, health care and other benefits     Leading student-centered educational improvements     Supporting your professional practice with conferences, workshops, grants and scholarships		
PERSONAL INFORMATION	MEMBERSHIP INFORMATION	
CTA Membership ID (If Known)	Local Association	_
First Name MI	Employer/ School District	
Last Name	Hire Date Primary Employer?  Yes No	
Home Address	If no, list employer	-
Apt	Job Title	-
Gty	TEACHING ASSIGNMENT INFORMATION	ì
State Zip Last 4 of SSN	Category 1	
Cell Phone*	All CTA dues include a 5:30 voluntary contribution per year to help fund CTA advocacy efforts and fund the CTA Foundation for Teaching and Learning, which provides scholarships to members and supports teacher-led efforts to improve public schools. To opt out of the voluntary	
*See reverse for information  Home  Email	teacner-sea emorts to improve public schools. To opt out of the voluntary contribution, complete a Voluntary Contribution Change Form. Forms are available at www.cta.org/contribution, from your local membership contact or via email at membership@cta.org.	
CTA/ABC AND INDEPENDENT EXPENDITURE ALLOCATION	AUTHORIZATION (Optional)	
Designated portions of CTA dues are allocated to the Association for Better Citizenshi provides financial support for education-related issues (CTA/ABC) and CTA-endorsed Please indicate if you choose not to allocate a portion of your dues to the CTA/A	bipartisan candidates for local and state offices (CTA/ABC and IE).	
NEA FUND DEDUCTION AUTHORIZATION (Optional)		
I agree to contribute \$ annually to the NEA Fund. The NEA Fund for Childre Association members and uses these contributions for political purposes, including, Is friends of public education who are candidates for federal office. ** See reverse for m	n and Public Education (NEA Fund) collects voluntary contributions from out not limited to, making contributions to and expenditures on behalf of ore information.	
MEMBERSHIP, DUES PAYMENT AND DUES DEDUCTION AU	THORIZATION	
YES, I want to join with my fellow employees and be a committed member of the Loc Education Association (NEA). I hereby request and voluntarily accept membership in three associations, as they may be amended from time to time. I support the Local Ar over wages, hours, and other terms and conditions of employment.	these associations and agree to abide by the Constitution and Bylaws of all	_
I hereby (1) agree to pay annual dues uniformly required for membership in the Local my pay in each pay period, and stranmit to ClA or is designated agent, a pro nata por university pay dues by clear. It fully understand that the dues required for membership governing bodies and authorise dues payment on a confining basis, and regardless of the circumstance below. This agreement is pay desc confining basis, and regardless notice is 12.5 mail to ClA Member Services, 70.0 fox 4178, Bullingians, CA 49411, no reachievarsy dute of this agreement, in prelipportent with the Employer ends or a site.	tion of the annual dues required for membership in the Local, CTA, and NEA, in the three associations are subject to periodic change by the associations' of my membership status, unless my obligation to do so ends under one regardless of my membership status, unless: I revoke it by sending written less than thirty (201 days and not more than jointy (601 days leftone the annual forms than the control of the c	
Member Signature	Date	
CTA MEMBERSHIP DEF	ARTMENT COPY See Reverse	- 6

CALIFORNIA TRACHERS ASSOCIATION NEW MEMORY M	BERSHIP ENROLLMENT FORM CE	R 20 20 ERTIFICATED			
Thank you for choosing a career in education. While it's per That's why NEA, CTA and your local association will provide Being a member connects you with other educators. Togethe public education in California since 1863. A	sonally rewarding, it's also professionally demar you the support you need to be great at what y er, we've been the most powerful voice for stude	ou do.			
☑ Negotiating fair salaries, health care and other benefits ☑ Leading student-centered educational improvements ☑ Supporting your professional practice with conferences, workshops, grants and scholarships	☑ Improving learning and working conditions ☑ Enhancing and defending your professional i ☑ Providing cost-saving benefits designed just				
PERSONAL INFORMATION	MEMBERSHIP INFORMATION				
CTA Membership ID or Previous Employer/School District	Local Association  Current Employer/ School District				
First Name MI	Hire Date Primary	Employer? Yes No			
Last Name	If no, list employer				
Last Name	Job Title				
Last 4 of SSN	Building/Work Site				
Home AddressApt	TEACHING ASSIGNMENT INFORMATION AND DUES CATEGORY	FOR OFFICE USE ONLY ANNUAL DUES AMOUNTS NEA:			
	Category 1 Category 3A Associate 61% - 100% 25% or less	CTA:			
Gty	Category 2A Category 3B 33 1/3% - 50% 26% - 33 1/3%	LEA:			
State Zip	Gategory 28	NEA FUND:			
Cell Phone*  *See next page for information  Home Email	NEA FUND DEDUCTION AUTHORIZATION (Optional) lagree to contribute 5. monually to the NEA Fun Fund for Children and Public Education (NEA Fund Fund for Children and Public Education (NEA Fund Fund for Children and Public Education (NEA Fund Fund Fund for Children and Fund F	ects voluntary contributions for contributions to and			
CIAABC & INDEPNIONT EXPENDITURES ALLOCATION (Opinion)  Designated portions of CIA date are allocated to the Ausociation for Better  CIAVOLUMITARY CONTRIBUTION  CIAVOLUMIT					
MEMBERSHIP, DUES PAYMENT AND DUES DEDUCTION AU	THORIZATION				
YES, I want to join with my fellow employees and be a committed member of the Loc Education Association (NEA). I hereby request and voluntarily accept membership in three associations, as they may be amended from time to time. I support the Local A- over wages, hours, and other terms and conditions of employment.	al Association, the California Teachers Association (CTA), an these associations and agree to abide by the Constitution a	ind Bylaws of all			
hereby (Flagme to paya musal dates uniformly required for membership in the Local, CRA and McK. and CP request and authorise my finelytes to deduct from my pay in each payering and transmiss to CRA or in designated payers, a post pas portion of the anomal dose responsible for membership in the Local, CRA, and McK, unless I pay dues by check. I fully understand that the dues required for membership in the three associations are subject to periodic change by the association governing bodies and authorized despropries on a continued from membership in that, unless produced payers and of the circumstances below. It has generated to pay does constituent from year to pay or expectises of my membership status, unless I revokal in by sending writed and the subject of the subject					
I understand that this agreement is voluntary and is not a condition of employment	nt and that I have the legal right not to sign this agreemen	nt.			
Member Signature	Date				
CTA MEMBERSHIP DEF	PARTMENT COPY Continue on th	CTA MEMBERSHIP DEPARTMENT COPY Continue on the back side → ⑤			

### **Commitment Card**

	Union. Our Future.	
Individual Inform	835311	Please provide any updated information of
		the lines provided
Name: Home Address:	AUDREY ABAS	
nome Address.	123 Cherry St San Francisco, CA 94118-1604	-
Landline:		-
Cell Phone:	(415)555-8789 (650)555-2658	
A CONTRACTOR OF THE PARTY OF TH		
Home Email:	aabas@test.com	
Membership Info	mation	
Local Name:	STAFF TCHRS ASSN	
Employer Name:	UNASSIGNED EMPLOYER # CA90001	
Work Location:	SPECIAL ED DIVISION	
Membership Auth	norization	
(CTA), and the National E	ducation Association (NEA). I hereby request and on and Bylaws of all three associations, as they may	If the Local Association, the California Teachers Associative voluntarily accept membership in these associations and in y be amended from time to time. I support the Local over wages, hours, and other terms and conditions of the conditions of the conditions of the conditions of the conditions of the conditions of the con
Association in its role as nemployment.  Inhereby (1) agree to pay it Employer to deduct from required for membership in the three associations a basis, and regardless of no pay dues continues from CTA Member Services, P.	in the Local, CTA, and NEA, unless I pay dues by c are subject to periodic change by the associations', ny membership status, unless my obligation to do s m year to year, regardless of my membership statu	its designated agent, a pro rata portion of the annual dues heck. I fully understand that the dues required for membe governing bodies and authorize dues payment on a confii to ends under one of the circumstances below. This agree so that the configuration of the configuration of the thirty (30) days and not more than sixty (60) days before thirty (30) days and not more than sixty (60) days before the configuration of the configuration of the configuration of the thirty (30) days and not more than sixty (60) days before the configuration of the configuration of the configuration of the thirty (30) days and not more than sixty (60) days before the configuration of the configuration of the configuration of the thirty (30) days and not more than sixty (60) days before the configuration of the configuration of the configuration of the thirty (30) days and not more than sixty (60) days before the configuration of the configuration of the configuration of the thirty (30) days and not more than sixty (60) days before the configuration of the configuration of the configuration of the thirty (30) days and not more than sixty (60) days before the configuration of the configuration of the configuration of the thirty (30) days and not more than sixty (60) days before the configuration of the configurat

# **Drop Process – Member Drop Request**

To drop membership,
all members are required
to submit a written drop
request letter to the
local president.

Written membership drop requests *must* include:

- ✓ Name
- ✓ CTA Membership ID Number (If known)
- ✓ Home Address
- ✓ Full Name of Local Chapter
- ✓ Signed and dated letter of request

# **Drop Process – Local Procedures**

What does our local do when a member intends to drop membership?

- 1. Contact your Primary Contact Staff
- 2. Check for COMMITMENT DATE
- 3. Contact the member directly
  - Review value of benefits & benefits at risk
- 4. If the member still intends to drop after your discussion, collect materials & send to the CTA Membership Department at Burlingame HQ

# Local Required Materials

(Send to CTA Membership Dept in Burlingame)

- ☐ Drop Request Letter
- ☐ Drop Reason
- ☐ Verification of Contact

# **Drop Confirmation Letters**

### **District Letter**



TEST UNION HIGH ATTN: Payroll 5801 Sundale Ave Burlingame, CA 93309

Certificated Payroll

Membership Staff, CTA Membership Accounting From:

May 23, 2019 Dropped Membership

Please note that a valid drop request has been submitted and recognized for the following bargaining unit member(s):

Bargaining Unit Member Name

JOHN DOE

Accordingly, please discontinue payroll dues deductions for these members immediately.

Contact me directly at test@cta.org | 650-552-5278 or

CTA Membership Accounting at membership@cta.org | 650-552-5278 with any questions.

Thank you.

1705 MURCHISON DRIVE, BURLINGAME, CA 94010 . P.O. BOX 921, BURLINGAME, CA 94011-0921

650.697.1400 • WWW.CTA.ORG

#### nea 🐵

### Member's Drop Confirmation Letter



May 28, 2019

JOHN DOE 20112 ABC Dr Burlingame, CA 94010

Dear John.

We have received and processed your request to drop Active membership with the California Teachers Association, National Education Association and your Local Chapter. Your school district has been instructed by CTA to cease any payroll deductions for membership dues.

This letter confirms your status as a Non-Member and ineligibility for Membership benefits.

We encourage you to reconsider your decision to drop your membership. Our effectiveness in bargaining fair and just salaries, benefits, and working conditions is directly related to member support and the power we have in our collective voice. It's our mission to ensure educators have a seat at the table when education policies are made; and at the bargaining table where class sizes, collaboration time and salaries are set. As an Active member of your local association, CTA and NEA, you have a powerful voice in creating the policies that affect your students, your school and your classroom.

Membership means less worrying for you and more action from us. With representation at the bargaining table, liability insurance and so much more, CTA provides advice and professional advocacy on the range of issues you face as an educator; salary, working conditions, legal support, teaching and learning, and planning for your future.

Again, we hope you will reconsider your decision to leave Active membership. On the reverse side is a comparison of benefits for Members and Non-members for you to consider. We've also included a re-enrollment form to reactivate your membership.

If you have any questions, please contact your local president

1705 MURCHISON DRIVE, BURLINGAME, CA 94010 + P.O. BOX 921, BURLINGAME, CA 94011-0921

650.697.1400 • WWW.CTA.ORG

#### nea 😑

### Your Advocate, Your Partner, Your CTA.

There are benefits when we stand together.

BENEFITS OF MEMBERSHIP	MEMBERS	NON-MEMBERS
Balary, benefits and working conditions as stipulated by the collectively bargained agreement or 'contract" between the district and the local association.	~	<b>V</b>
Voting privileges on contract ratification of the collectively bargained agreement between the district and the local association	<b>~</b>	
Representation on matters pertaining to your collectively bargained agreement and other issues n the classroom	<b>V</b>	~
loining an organization that advocates for students, staff and the education profession	~	
Having a voice on legislative policy issues that impact student learning and working conditions n schools and colleges	<b>V</b>	
oting privileges to have a voice on positions advocated by the union, as well as in electing local chapter leaders and leaders at the state and national levels	~	
Professional and leadership development training opportunities sponsored by CTA at the local, regional, state and national levels	<b>~</b>	
Access to CTA and NEA professional development trainings by members for members looking to improve professional skills, social awareness and leadership	<b>~</b>	
51 million employment liability insurance coverage should you get sued	~	
Legal services and professional advice provided for:  O Due process, leave rights, layoffs and California Commission on Teacher Credentialing cases O Certification and classification issues O Discrimination under federal/state laws based on race, gender, age, sexual orientation, etc. O Discrimination based on union activity Retirement issues		
Subscriptions to California Educator and NEA Today professional publications	~	
CTA Death & Dismemberment Insurance NEA Complimentary Life Insurance Disaster Relief Fund Grants	~	
Exclusive Discounted CTA and NEA Member Benefits programs  Auto and home insurance  O Voluntary life and disability insurance  Travel, restaurant, theme parks and purchasing discounts  CTA 403(b) Retirement Savings Plan and financial tools and resources  Financial services such as credit cards, credit unions, special mortgage and auto loan programs  Resources including "CTA Guide to Federal Student Loan Forgiveness Programs," and  "Balancing Family and Work: A Guide to Pregnancy Disability and Bably Bonding Leave"  And many more products, services, and discounts negotiated on behalf of, and provided to, members only		







MEMBER WITH NO COMMITMENT DATE

DROP SCENERIOS

MEMBER WITH COMMITMENT DATE

WITHIN THE WINDOW

OUTSIDE THE WINDOW



## Reminders





CTA Membership Department

https://www.cta.org/membership

Membership@CTA.org

(650) 552-5278







THANK YOU!